





WEST BASIN

Municipal Water District

Firescaping Workshop

City of Malibu April 23, 2024



WHAT THE CITY IS DOING TO PREPARE FOR WILDFIRE

Schedule a Free Home Wildfire Assessment

A City of Malibu Fire Safety Liaison will walk around your home and property to identify areas of potential concern and discuss recommendations for home defense.

- An assessment takes 45-60 minutes to complete.
- The homeowner or representative will receive a written evaluation within 3 to 5 business days.

To schedule your assessment please:

- 1. Go to City off Malibu: malibucity.org/952/Fire-Safety
- 2. Select an available date and time
- 3. Complete the booking details and submit the request
- 4. Print and sign the required <u>Liability Waiver</u> and present to the assessor when they arrive for your appointment.

CONTACT US GABRIEL ETCHEVERRY

Fire Safety Liaison

GEtcheverry@malibucity.org

Phone: 310-456-2489, ext. 388

JERRY VANDERMEULEN

Fire Safety Liaison

JVandermeulen@malibucity.org

Phone: 310-456-2489, ext. 244

Instructor – Douglas Kent

Douglas Kent is an author, activist, educator, and specialist in ecological land management. He is the Principal of Douglas Kent + Associates and Adjunct Professor at the John Lyle Center for Regenerative Studies at Cal Poly Pomona



Outline

Firescaping: Protecting Your Home and Family

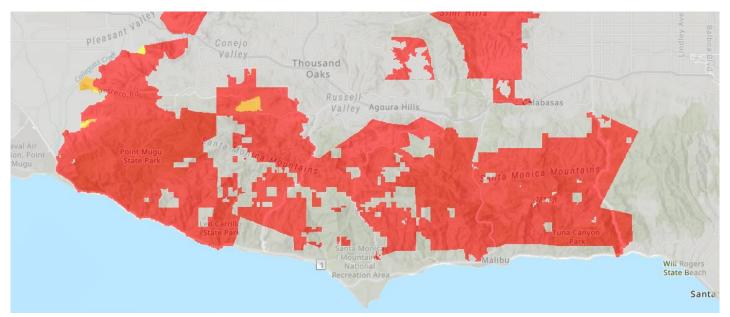
- 1. Structures
- 2. First 5 Feet
- 3. Defensible Space
- 4. Plants
- 5. Conclusion



Introduction

Fire is an Ever-Present Danger

According to CalFire and the State Fire Marshal's web site, the Malibu and Topanga are considered a High Fire Hazard Areas.







Structures

Your 1st Priority!

Whether firebrands or direct flame contact, your structure must be maintained to withstand an assault of intense heat and flying burning embers.



Bond Fire, 2020



Woolsey Fire, 2018

Structures: Of Concern to Malibu & Topanga

Topics


Fire-Hardened Structures

Ridgetop Living

Outbuildings

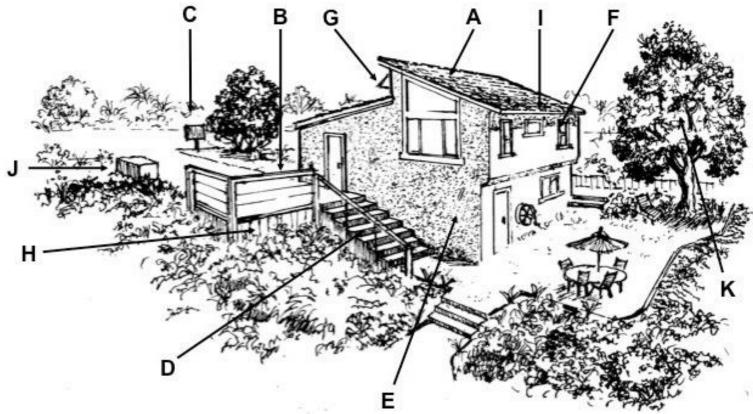
Small Lots







Structures: Characteristics of a Fire-Hardened House




www.wes

19

Structures: Ridgetop Living

Problems

- Elongated flames
- Intense heat
- Firebrands propelled by convection



Vulcan Vent: Fire and ember safe

Solutions

- Screens
- Eaves
- Trim
- Siding



Structures: Outbuildings *Needs Attention*

- Basic maintenance
- Weatherization
- Check screens






Firebrands can ignite these two outbuildings. The overflowing rain gutters (left) and the big gaps in the door (top) create opportunities and fuel for firebrands.

Small Properties

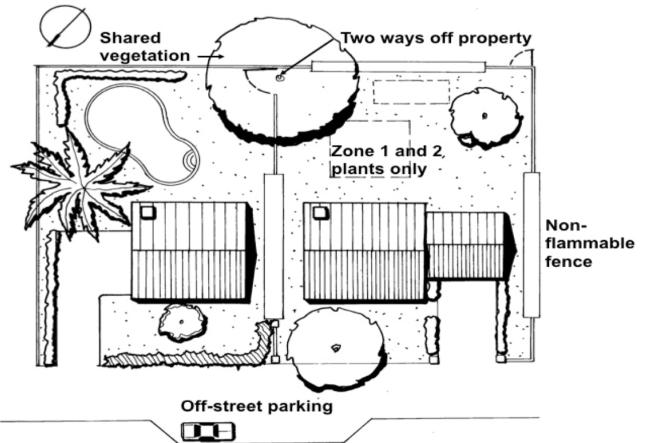
As illustrated by the state's deadliest and most destructive wildfires, small lot neighborhoods are particularly vulnerable to loss. The reason is because there is not enough distance between the homes to buffer the intense heat and a domino effect is created. Homes burn at about 1,110 degrees F.



Old Fire, 2003



Structures: Small Lot Design Strategies



Structures: Small Lot Design Strategies

The Roof: Installing and maintaining a fire-retarding roof is possibly the most important aspect to protecting a house on a small lot.



Off-Street Parking: Gridlock is common in high-density neighborhoods, but more so during wildfires. Off-street parking and pullouts will greatly speed travel times.

Escape Routes: Dense neighborhoods need as many escape routes as possible.

Fences: The pursuit of privacy adds an incredible amount of fuel to any property, but it is compounded on small lots. Separate structures with a concrete wall.

Plant Selection: Fire retardant and fire-resistant plants only on small lots.


Shared Vegetation: Not every property needs a tree. Oftentimes a homeowner can simply let their neighbor's tree grow over and onto their property.

Pools and Spas: Design your pool or spa so that you or fire fighters have easy access towker westers and drain outlets.

Structures: To Do

- Ensure all openings are screened.
- Clean roof and gutters.
- Manage seams and fill gaps.

- Paint, if not sand, all peeling paint.
- Make your address visible.







Questions

Structures

Firescaping Workshop





First Five Feet: Video

West Basin's First 5 Feet

First Five Feet: Shade Structures

Problems

- Poorly maintained
- Attached to structures




First Five Feet: Shade Structures

Solutions

Detach from structure

Slant to allow heat to escape

Care for the wood



First Five Feet: Do you see it?



The wood, containers and tools provide opportunities for ignition and unnecessarily add risk to an otherwise fire-hardened property.



Questions

First Five Feet

Firescaping Workshop





Defensible Space: Video

West Basin's Defensible Space

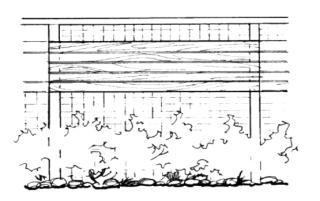
Defensible Space: First 30 Feet

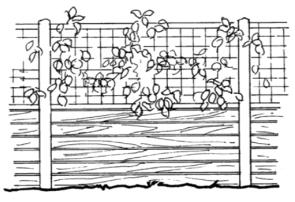


Defensible Space: Fencing



Defensible Space: Fencing







Defensible Space: Landscape Features

Needs Attention

- Basic maintenance
- Clean and preserve wood
- Remove flammable items from around landscape feature





Defensible Space: To Do

- ⇒ Remove all flammable items within the first 5 feet!
- Remove dead, dying and diseased vegetation.
- Maintain landscape features, such as fences and tree houses.





Questions

Defensible Space

Firescaping Workshop





Plants: Less Flammable

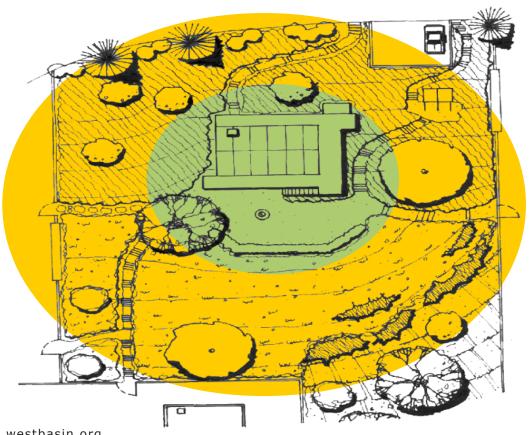


Coral bells (*Heuchera*) and *Carex* pansa have many ideal attributes.

Knowing Traits is More Important than Lists

- Broadleaf plants
- Moist and easily bent leaves
- Thick leaves
- Low amount of litter
- Sap that looks more like water
- Plants without fragrance
- Plants with silver or gray leaves
- Plant leaves without hair

Plants: Less Flammable







Plants: Less Flammable



Fire Retardant

Agapanthus

Grape

Cercis – Redbud

Liquidambar

Crape Myrtle

Philodendron

Fescue

Photinia

Flax

Succulents

Gazania





Fire Resistant

Artemisia 'Silver King'

Ceanothus

Cistus – Rockrose

Coast Live Oak

Cotoneaster

Lemonade Berry

Mallow

Native Verbena

Toyon

Yarrow

Yucca

Plants: Less Flammable - Lists



Citrus is notoriously good at resisting the effects of fire and intense heat.

Fire Resistant

- Bird
- Food
- Lawn Alternatives
- Medicine
- NativeChaparralDesertWoodland Understory
- Succulents
- Temperate
- Tropical

Plants: The Problem with Lists



- Too Old
- Diseased
- Injured
- Pest Infested
- Not Healthy

Maintenance is the Fulcrum of Fire Safety

Plants: To Do

- Remove dead, dying and diseased vegetation.
- → Replace vegetation before it becomes an economic liability and fire risk.
- Do not let your plants dry out.





Questions

Plants

Firescaping Workshop

Resources for Malibu and Topanga

State Approved Air Vents for Fire Protection

- Brandguard Vents, San Clemente, CA https://www.brandguardvents.com/
- Embers Out LLC, Yorba Linda, CA https://www.embersout.com/
- Vulcan Technologies, San Rafael, CA http://www.vulcantechnologies.com/

Flame Retardant Paints

All the companies below provide Class A paints, the most fire retarding and state approved.

- BanFire
- FireTech
- FlameOFF
- INSL-X
- Krylon
- Master Flame
- Zero Flame

Nursery Centers with Experience in Fire Protection

- Trancas Canyon Nursery, Malibu
- Cosentino's Nursery, Malibu

Qualified Landscape Contractors

California Landscape Contractors Association, "Find a Contractor"

https://member-

clca.org/max/4DCGI/directory/contractor/index.html



Contacts

West Basin Municipal Water District

www.westbasin.org

City of Malibu

www.malibucity.org

GABRIEL ETCHEVERRY

Fire Safety Liaison

GEtcheverry@malibucity.org

Phone: 310-456-2489, ext. 388

JERRY VANDERMEULEN

Fire Safety Liaison

JVandermeulen@malibucity.org

Phone: 310-456-2489, ext. 244

County of Los Angeles – Fire Department

www.fire.lacounty.gov

Los Angeles County Waterworks District

www.pw.lacounty.gov

Douglas Kent MS, MLA

newair@mindspring.com www.anfractus.com



Final Questions

Firescaping Workshop